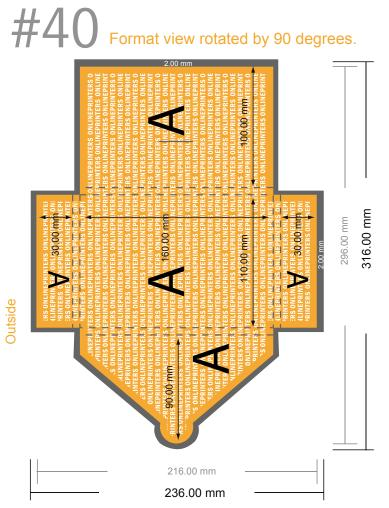
# Folders with tuck tab flaps

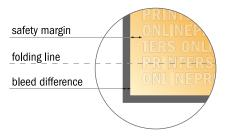
A6 • Portrait



### NOTE

Please remove the die line from the download template before generating your artwork files. Please provide a second file (view file) to specify the position of the die line.

- Data format: 31.60 x 23.60 cm
- Trimmed size (closed): 11.00 x 16.00 cm
- Capacity: 6.00 mm
- Safety margin Maintaining 4 mm space between the text/information and the edge of the trimmed format prevents undesirable cuts.

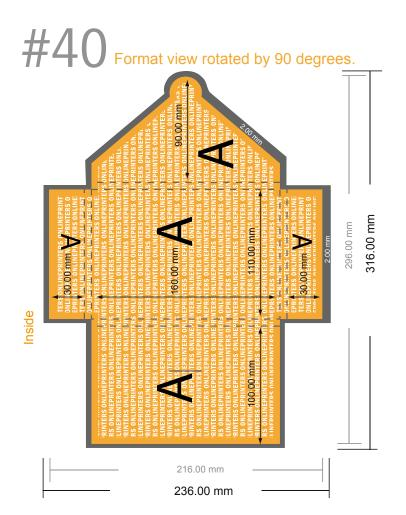


## Please note:

- Allow for trim allowance and safety margin according to instructions.
- Arrange background graphics, images or graphics up to the edge of the data format.
- Tolerances may occur during production due to cutting, punching and folding processes.
- This sketch is not drawn to scale.
- Printing data: Instructions and templates can be found under the menu item "Printing data" at www.onlineprinters.com.

# Folders with tuck tab flaps

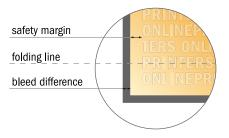
A6 • Portrait



### NOTE

Please remove the die line from the download template before generating your artwork files. Please provide a second file (view file) to specify the position of the die line.

- Data format: 31.60 x 23.60 cm
- Trimmed size (closed): 11.00 x 16.00 cm
- Capacity: 6.00 mm
- Safety margin Maintaining 4 mm space between the text/information and the edge of the trimmed format prevents undesirable cuts.



## Please note:

- Allow for trim allowance and safety margin according to instructions.
- Arrange background graphics, images or graphics up to the edge of the data format.
- Tolerances may occur during production due to cutting, punching and folding processes.
- This sketch is not drawn to scale.
- Printing data: Instructions and templates can be found under the menu item "Printing data" at www.onlineprinters.com.