
DATA SHEET

WONLINE**PRINTERS**

Greeting cards Portrait

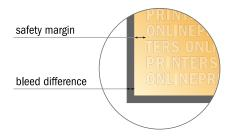
8.5 x 5.5 cm • 4 pages



- Data format (incl. 2.00 mm bleed): 11.40 x 8.90 cm
- Trimmed size (open): 11.00 x 8.50 cm
- Trimmed size (closed):
 5.50 x 8.50 cm

Safety margin

Maintaining 4 mm space between the text/information and the edge of the trimmed format prevents undesirable cuts.



Please note:

- Allow for trim allowance and safety margin according to instructions.
- Arrange background graphics, images or graphics up to the edge of the data format.
- Tolerances may occur during production due to cutting, punching and folding processes.
- This sketch is not drawn to scale.
- Printing data: Instructions and templates can be found under the menu item "Printing data" at www.onlineprinters.com.

DATA SHEET

WONLINE**PRINTERS**

Greeting cards Portrait


8.5 x 5.5 cm • 4 pages

ONLINEPRINTERS ONLINEPRIN TRS. ONLINEPRINTERS ONLINE PRIMERS ONLINEPRINTERS ON LINEPRINTERS ONLINEPRINTERS ONLINEPRINTERS ONLINEPRINT TERS ONLINEPRINTERS ONLINE PRINTERS ONLINEPRINTERS ONLINEPRINTERS ONLINEPRINT TERS ONLINEPRINTERS ONLINE PRINTERS ONLINEPRINTERS ON LINEPRINTERS ONLINEPRINT TERS ONLINEPRINTERS ONLINE PRINTERS ONLINEPRINTERS ON LINEPRINTERS ONLINEPRINT TERS ONLINEPRINTERS ONLINE PRINTERS ONLINEPRINTERS ON LINEPRINTERS ONLINEPRINTERS ONLINEPRINTERS ONLINEPRINTERS ONLINEPRINTERS ONLINEPRINTERS	ONLINEPRINTERS ONLINEPRIN TERS ONLINEPRINTERS ONLINE PRINTERS ONLINEPRINTERS ON LINEPRINTERS ONLINEPRINTERS ONLINEPRINTERS ONLINEPRINT TERS ONLINEPRINTERS ONLINE PRINTERS ONLINEPRINTERS ON LINEPRINTERS ONLINEPRINT TERS ONLINEPRINTERS ONLINE PRINTERS ONLINEPRINTERS ON LINEPRINTERS ONLINEPRINT TERS ONLINEPRINTERS ON LINEPRINTERS ONLINEPRINTERS ONLINEPRINTERS ONLINEPRINTERS	200 mm R5 00 mm	89.00 mm
55 mm	55 mm		
110.00 mm 114.00 mm			

- Data format (incl. 2.00 mm bleed): 11.40 x 8.90 cm
- Trimmed size (open): 11.00 x 8.50 cm
- Trimmed size (closed):
 5.50 x 8.50 cm

Safety margin

Maintaining 4 mm space between the text/information and the edge of the trimmed format prevents undesirable cuts.



Please note:

- Allow for trim allowance and safety margin according to instructions.
- Arrange background graphics, images or graphics up to the edge of the data format.
- Tolerances may occur during production due to cutting, punching and folding processes.
- This sketch is not drawn to scale.
- Printing data: Instructions and templates can be found under the menu item "Printing data" at www.onlineprinters.com.