
Invitation cards Portrait

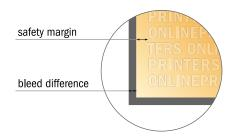
A6-Square • 4 pages



- Data format (incl. 2.00 mm bleed): 21.40 x 10.90 cm
- Trimmed size (open): 21.00 x 10.50 cm
- Trimmed size (closed): 10.50 x 10.50 cm

Safety margin

Maintaining 4 mm space between the text/information and the edge of the trimmed format prevents undesirable cuts.



Please note:

- Allow for trim allowance and safety margin according to instructions.
- Arrange background graphics, images or graphics up to the edge of the data format.
- Tolerances may occur during production due to cutting, punching and folding processes.
- This sketch is not drawn to scale.
- Printing data: Instructions and templates can be found under the menu item "Printing data" at www.onlineprinters.com.

DATA SHEET

Invitation cards Portrait

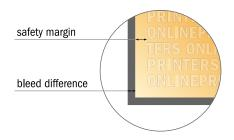
A6-Square • 4 pages

ONLINEPRINTERS ONLINEPRINTERS ONLINEPRIN TERS ONLINEPRINTERS ONLINEPRINTERS ON LINESCOME TERS ONLINEPRINTERS ONLINEPRINT TERS ONLINEPRINTERS ONLINEPRINTERS ON UNEPRINTERS ONLINEPRINTERS ONLINEPRINT TERS ONLINEPRINTERS ONLINEPRINTERS ONLINEPRINTERS ONLINEPRINTERS ONLINE PRINTERS ONLINEPRINTERS ONLINEPRINTERS ONLINEPRINTERS ONLINEPRINTERS ONLINE PRINTERS ONLINEPRINTERS ONLINEPRINTERS ONLINEPRINTERS ONLINEPRINTERS ONLINE PRINTERS ONLINEPRINTERS ONLINEPRINTERS ONLINEPRINTERS ONLINEPRINTERS ONLINEPRINTERS ONLINEPRINTERS ONLINEPRINTERS ONLINERS ONLINEPRINTERS ONLINEPRINTERS ONLINEPRINTERS ONLIN	ONLINEPRINTERS ONLINEPRINTERS ONLINEPRINT TERS ONLINEPRINTERS ONLINEPRINTERS ON UNEPRINTERS ONLINEPRINTERS ONLINEPRINT TERS ONLINEPRINTERS ONLINEPRINT TERS ONLINEPRINTERS ONLINEPRINT TERS ONLINEPRINTERS ONLINEPRINT TERS ONLINEPRINTERS ONLINEPRINT TERS ONLINEPRINTERS ONLINEPRINT PRINTERS ONLINEPRINTERS ONLINEPRINT TERS ONLINEPRINTERS ONLINEPRINT TO THE TERS ON THE TO T
105 mm	105 mm
214.00 mm	

- Data format (incl. 2.00 mm bleed): 21.40 x 10.90 cm
- Trimmed size (open): 21.00 x 10.50 cm
- Trimmed size (closed): 10.50 x 10.50 cm

Safety margin

Maintaining 4 mm space between the text/information and the edge of the trimmed format prevents undesirable cuts.



Please note:

- Allow for trim allowance and safety margin according to instructions.
- Arrange background graphics, images or graphics up to the edge of the data format.
- Tolerances may occur during production due to cutting, punching and folding processes.
- This sketch is not drawn to scale.
- Printing data: Instructions and templates can be found under the menu item "Printing data" at www.onlineprinters.com.